



Contest: Red Flag RC Jet Competition

Program: Known Figure Selection



wind direction

## Rolls: Two required



Complete a 360 degree aileron roll with no pauses / hesitations.



Complete a 360 degree aileron roll with a brief pause / hesitation after every 90 degrees of roll (four ¼ rolls).

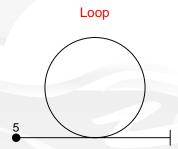


Complete a 360 degree aileron roll with a brief pause / hesitation at 180 degrees.



Complete a 360 degree aileron roll with a brief pause / hesitation after every 45 degrees of roll (eight 1/8 rolls).

# Loops: Two required

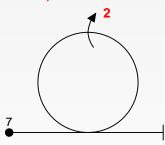


Perform a 360 degree loop.

# Loop with 1 Roll on Top

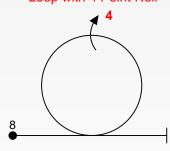
Perform a 360 degree loop with one full aileron roll integrated into the radius and centered on the loop apex.

### Loop with 2 Point Roll



Perform a 360 degree loop with one full 2 point roll integrated into the radius and centered on the loop apex.

# Loop with 4 Point Roll



Perform a 360 degree loop with a 4 point roll integrated into the radius and centered on the loop apex.

K Factors	
Fig 1	10
Fig 2	11
Fig 3	13
Fig 4	17
Fig 5	10
Fig 6	18
Fig 7	19
Fig 8	23

Created Using Aresti 6 software. ACCassidy@aol.com